TEAK TREE INVENTORY AND AUDIT REPORT-2022

CONDUCTED FOR

ASIA TEAK GROUP

ΑT

CHON DEAN 224 ESTATES, PHETCHABUN PROVINCE THAILAND

Dr. NIMAL RUWANPATHIRANA
2022 June

Contents

	Introduction		
1.1.	General Introduction of Teak (<i>Tectonagrandis</i>) Plantation		
1.2.	Activities of teak stand maintenance		
1.2.1			
1.2.2	E .		
1.3.	Spacing		
1.3.1	• •		
1.3.1	Positions of diameter measurement at different conditions		
1.4.	Tree height measurement		
1.5.1			
1.5.2			
	Results of inventory of teak plantation		
2.1.	Chon Dean 224		
Reco	mmendation	12	
Conter	t of Tables		
able 2.1	Number of trees and tree mean GBH values in plots in Chon Dean 224		9
able 2.2	Estimated number of trees having more than 66.7cm GBH in Chon dean 224 teak Plantation.	1	10
able 2.3	Sample plots information, planted area and tree inventory data in year 2022 of Chon Dean 2	24 :	10
able 2.4	Comparison of tree parameters between year 2021 and 2022 in Chon Dean 224 estate		11
able 2.5 able 2.6	Thailand Teak Plantation tree count. Comparison Tree Audit 2021-2022 for Chon Dean 224 Determination of site index based on growth parameters of past years of Chon Dean 224		11 11
able 2.7	Tree volume and other growth parameters of plantation were estimated based on age of plantation.		12
Conter	t of Figures		
Figure 1.1	Diameter tape used for inventory	6	
Figure 1.2	Total tree height was measured by hypsometer, used instrument is shown in left side	7	
Figure 1.3	Mr. J.m.P. Jayalath is correctly identifying the sample plots in the plantation	7	
Figure 1.4	Mr. Paul and Dr. Pai are inspecting the inventory and auditing process	8	
Figure 1.5	Adventitious shoots within the butt log stem need to be pruned	12	

Content of Graphs

Graph 3.1 Number of trees against to average GBH range values in Blocks in Chon Dean 224

Executive summary

Teak plantation namely Chon Dean 224, managed by Asia Teak Tropical Plantation was inspected by Mr.Paul Rookwood, Mr.J.M.P. Jayalath, and me on 2022.5.24-25. Due to Corvid-19 travel restriction, Thailand inventory team collected the tree data in year 2021. In this year all the sample data were collected throughout audit process under close supervision of us. Inventory data collected from this plantations were computerized, analyzed by us to prepare this report..

Chon Dean 224 estate

Nineteen sample plots having with total sample area of 2736m2 have been permanently setup in different locations in Chon Dean 224 estate which consist plots area of 2016m² from B2 and 720m² from B3. It is found by this study that total estimated planted area is 2.56 ha (1.92 ha from B2 and 0.64 ha from B3) and sample plots represent 10.6 % of population. In this study, 129 trees were measured for DBH measurement. Due to unavoidable circumstance of Covid 19, Tree height measurement, total block tree number, good trees, tree marked for thinning and reserved tree were not taken in this year.

The inventory (tree count data of year 2020) results shows that there are 1235 trees. The average tree GBH in the estate 224 is 29.5cm (DBH-22.1 cm) {GBH of B2-66.7cm, GBH of B3-72.4cm}. It is found that average trees per ha is 473(B2-461, B3-486). Details of block wise information are shown in table 2.3-2.3 and page 10-11.

After analyzing the tree growth rate and other relevant factors, the age of the plantation can be estimated as approximately 16 years old, planted in 2006. Based on that and mean GBH value for year 2022 (69.5cm) the mean increment for GBH can be calculated as 4.3cm per year. However we have DBH data only for 2018 ,2020 and 2021. Therefore it is not possible to find correct periodic increment for the plantation. However periodic increment of GBH from 2018 to 2022 is 3.2cm and 2.5 for B2 and B3 sites respectively.

Analyzing inventory tree data it is found that more than 53% of trees are having GBH more than mean GBH of respective blocks (see graph 3.1 in page 9). These findings can be used for future planning of thinning and final mode of harvest. If we carefully and scientifically handle this valuable tree information, we will able to achieve highest turnover from these two blocks at end of felling rotation.

Finally it can be concluded that these two sites of teak plantation are healthy and good condition according to received information. Last year the current annual increment (GBH) of two sites is 5.2cm. There are much more potential to get more growth increment particularly for tree stem diameter for next coming years if the plantation is maintained and managed scientifically.

1. Introduction

1.1. General Introduction of Teak (*Tectonagrandis*) Plantation

Teak (*Tectonagrandis*L.f.) is a highly valuable timber in International trade sought by wood industries to produce good quality furniture and wood for house construction, carving, shipbuilding and many other purposes and Teak is an important timber species for tropical forestry. Today teak is a profitable plantation crop promoted by government agencies, the private sector and farmers. Teak plantations are widely established across Indonesia, Thailand, Sri Lanka etc. in some places, they have become an inseparable part of local cultural and socioeconomic systems.

Bole form

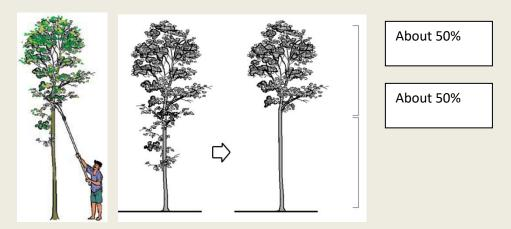
Fluting (irregular involutions and swellings) in the teak stem has been observed in a number of plantations. In some study, the mean heritability value of stem straightness was found to be 0.83, indicating that the character for stem straightness is strongly controlled by provenance and is thus genetically inherited (Kaosaard, 1999). Hence, fluting can be minimized if the appropriate provenance is used in breeding trials to produce plants that exhibit straight stems. The most important form characteristic determining the value of teak logs is the length of the clear bole.

1.2. Activities of teak stand maintenance

Teak grows well, grows fast, and produces high-quality timber when the land and trees are well maintained. Maintenance includes weeding, fertilizing, replanting, pruning, thinning, maintaining coppices and controlling pests and diseases.

1.2.1. Pruning

Pruning is the removal of branches which increases clear bole height and reduces knots on the main stem



Recommended height to which branches should be pruned

1.2.2. Thinning

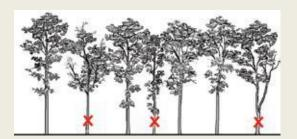
By competition for light, water and nutrients is greater in closely spaced plantations causing slower tree growth and tall, skinny stems. Thinning will encourage better growth for the good quality trees that remain.

1.3. Spacing

The spacing of trees and the number, timing and intensity of thinning strongly affect the pattern of growth and the yield of the plantation. If thinning is practiced late, growth rates decline or cease, whereas if the stand is thinned too early or too heavily, the trees have a greater tendency to produce side branches and epicormic shoots. This also reduces the potential yield of the plantation since growth is diverted from the main stem, which should be free from defects such as those caused by side branches and epicormic shoots.

Table A: Trees left after thinning based on tree height

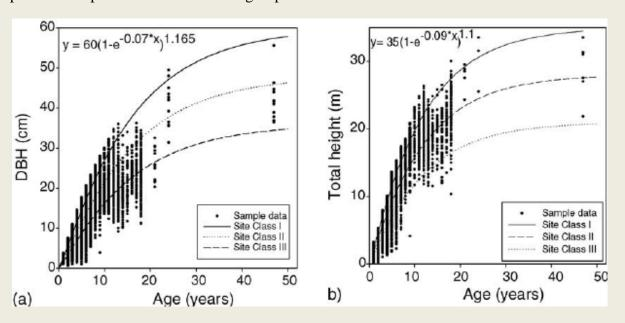
Tree height (m)	Trees remaining (trees/ha)	Age (yr) (range based on soil fertility)	Spacing (m)
11.0–13.0	1300–1500	5–11	2.5–3.0
13.5–15.5	1000-1100	7–17	3.0
15.5–17.0	800–850	10–21	3.5
17.5–21.0	500–550	15–34	4.0–4.5



1.3.1. Teak growth parameters

Height (H) and diameter at breast height (dbh) are the most important measures of tree growth and their relationship is useful in determining site-index, calculating tree volume, evaluating site –quality and predicting future growth of the stand (Jayaraman and Zakrzewski,2001).

Following growth information published by researchers can be used to develop the yield prediction table for present teak plantation of Asia Teak group.



(a) Teak growth curve: DBH against age (b)Teak growth curve: Total height against age

1.4. Positions of diameter measurement at different conditions

We followed following standard governing rules when take measurement of diameter at breast height of tree stem. Ex: clean the bole surface where we measure the stem diameter, diameter tape always correctly handled and read data carefully for reporting.

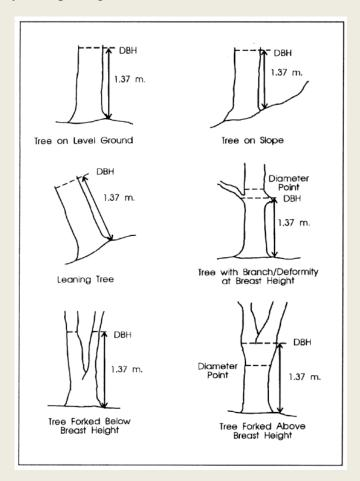




Figure 1.1 Diameter tape used for the inventory

1.5. Tree height measurement

Height is a tree variable that is used to estimate or determine the volume of a tree. The total height is the distance between the ground and top of the tree and bole height is the distance between the ground and the Crown Point.Merchantable height: the distance between the ground and the terminal position of the last useable portion of the tree stem. Tree height is defined to be the perpendicular distance between the ground level and the top of the tree. While, Tree length is the distance between the stem foot and the top along the stem

1.5.1. Method of tree height measurement

There are two methods; one is direct method which involves using height measuring rods only for small trees. Other method we used is trigonometric principles. Sunnto hypsometer used as instrument for this purpose



Figure 1.2. Total Tree height was measured by hypsometer, used instrument is shown in left side



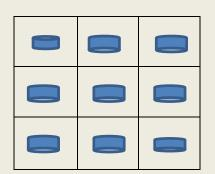


Figure 1.3 .Mr.J.M.P.Jayalath is correctly identifying the sample plots in the plantation.

1.5.2. Plot size:

(i)

12m x12m=144m2 plots in Chon Dean 224





Sample plot with 9 trees.

A part of plantation



Figure 1.4 Mr.Paul and Dr.Pai are inspecting the inventory and auditing process.

2. Results of inventory of teak plantation

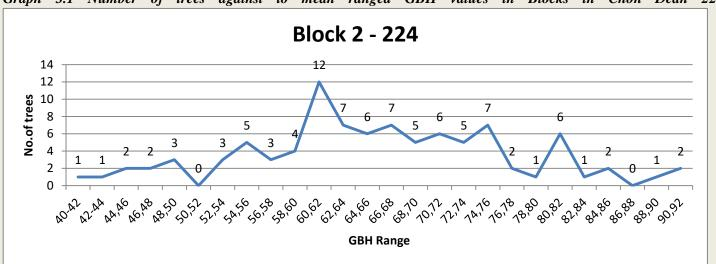
2.1. Chon Dean 224

Plantation name: Chon Dean 224- Block No.B2 and Block No.B3

Table 2.1 Number of trees and its mean GBH values in Chon Dean 224

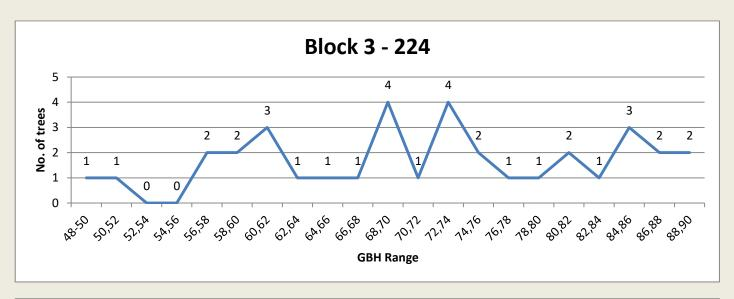
Plot	Block	B2		Block l	B3	
number	No.of	Mean GBH	Mean	No.of	Mean	Mean
(P)	trees	(cm)	height(m)	Trees	GBH	height (m)
					(cm)	
1	9	60.3		8	62.1	
2	6	58		7	78.3	
3	5	73.8		7	73.1	
4	8	65.9		6	72.8	
5	9	65.6		7	75.9	
6	5	77.8				
7	9	71.7				
8	7	63.1				
9	7	65.4				
10	7	66.7				
11	7	69.6				
12	8	65.3				
13	7	64.1				
Mean	7.1	66.7 cm	Mean	7	Mean	14 m
TOTAL	94	(DBH 21.2 cm)	12-13m	(35)	72.4 (DBH 23.1)	

Graph 3.1 Number of trees against to mean ranged GBH values in Blocks in Chon Dean 224



Out of 94 of trees, 45 trees are having more than 66.7 GBH (21.2 cm dbh).

It can be assumed that in block no.2. out of 922 trees, There are 441 trees having more than GBH of 66.7cm category



Out of 35 of trees, 24 trees are having more than GBH 72.4 cm (dbh-23.1cm)

It can be assumed that in block no.3. out of 313 trees, There are 214 trees having more than 72.4 cm GBH category

Table 2.2. Estimated number of trees having more than 66.7 cm GBH in Chon dean 224 teak Plantation.

Estate	Block no.	Larger no. of trees,
Daean	B2	441(47%) more than 66.7cm GBH in Blocks and its %
	B3	214 (68%) more than 72.4cm GBH in Block and its %
Chon	Estate total	655 (53%) more than mean GBH of Each Blocks.

Table 2.3. Sample plots information, planted area and tree inventory data in year 2022 of Chon Dean 224

Estate	Block no.	Total trees in block	Estimated planted area (ha)	No. of Plots	Plots area in block (m2)	No. of trees measured for GBH in Block	No of trees for ha.	Average GBH (cm)	Average height appro.(
Daean	B2	922	1.92	14	2016 (12x12m x14)	94	461	66.7 (21.2 DBH)	
Chon 224	B3 Total	313 1235	0.64	5	720 (12x12mx5) 2736	35 129	486	72.4 (23.1 DBH)	
	Ave.	1233	2.30	17	2130	147	473	69.5 (22.1 DBH)	14-15m +

Note: Total trees in Blocks in 2021 are used for this year too.

Table 2.4 Comparison of tree parameters between year 2021 and 2022 in Chon Dean 224 estate

	Block	No.	Year 202	21			Year 2022			
Estate	no.	of Plot s	No. of trees measured for GBH	No of trees for ha.	Average GBH(DBH)(cm)	Ave. Height (m)	No. of trees measured for GBH	No of trees for ha.	Average GBH (cm)	Variance in GBH (DBH) (cm) 2022 vs 2021
_	B2	14	96	476	61.8 (19.7)		94	461	66.7	4.9 (1.56)
Daean 224	В3	5	35	486	66.9 (21.3)		35	486	72.4	5.5 (1.75)
Chon Da	Estate average			481	64.37 (20.5)		64	473	69.5 (DBH 22.1cm)	5.2 (1.65)cm
	total	19	131				129			

Table 2.5. Thailand Teak Plantation tree count. Comparison Tree Audit 2021-2022

Due to covid-19 endemic circumstance, Total tree number (good/reserved trees) were not counted in this year)

Estate Nan	ne	Block	Geophysics	count trees	2020		Geophysics	Geophysics count trees 2022			
		number	Total good trees	Marked for thinning	Reserved trees	Total trees	Total good trees	Marked for thinning	Reserved trees	Total trees	
Chon D	ean										
224		B2	787	135	0	922				922	
		B3	290	23	0	313				313	
		Total all blocks	1077	158	0	1235				1235	

Table 2.6. Determination of site index based on growth parameters of past years of Chon Dean 224. Chon Dean 224 plantation age (planted in 2006) is assumed 16 years old.

		Jo .	2013	2014	2015	2016	2017	2018	2019	2020	2021	2022	GBH differences from
Estate	Block no.	No. Plots	Ave. DBH (cm)	Ave. DBH (cm)	Ave. DBH (cm)	Ave. DBH (cm)	Ave. DBH (cm)	Ave.GBH (DBH)(cm)	Ave.GBH (DBH) (cm)	Ave.GBH (DBH) (cm)	Ave. GBH (DBH(cm)	Ave. GBH (DBH)(cm)	2018 to 2022 and (Mean Increment of GBH) (cm) and periodic increment of GBH{}
4	B2	14						54 (17.2)		60.3 (19.2)	61.8 (19.7)	66.7 (21.2)	12.7 (4.2){3.2}
Daean 224	В3	5						62.5 (19.9)		66.2 (21.1)	66.9 (21.3)	72.4 (23.1)	9.9 (4.5) {2.5}
Chon	Estat avera							58.2 (18.5)		63.2 (20.1)	64.3 (20.5)	69.5 (22.1)	11.3 (4.3) {2.8}



Figure 1.5 Adventitious shoots within the butt log of stem need to be pruned.

Table 2.7 .Tree volume and other growth parameters of plantations were estimated based on age of plantation, form factors and inventory data of plantation

Tree age or inventory year 2022			AGE OF THE PLANTATION IS 16 YEARS OLD, Planted year 2006 (according to owner) AND FORM FACTORIS 0.45										
Block NO.	Total trees	No. of stems/ha	DBH (cm)	Height (m)	Per Tree volume (m3)	Trees volume m3/ha	Total volume in block (m ³)	MAI (m ^{3/} ha/year)					
B2	922	461	21.2	13-14	021	96.8	193.6	6.05					
B3	313	486	23.1	15-16	0.28	136	87.6	8.5					

Recommendation

- 1. Boundaries of sample plots should be demarcated by concrete large peg or posts for easy reference.
- 2. To produce premium timber quality logs, Pruning of the adventitious shoots should be carried out only after required training given under close supervision.
- 3. Control fire or fire lines must be properly maintained.
- 4. Three trees in samples plots have been lost in block 2. There are no missing trees in sample plots area in Block 3. This matter will have to be monitored.
- 5. It is observed that average growth of 5.2 cm GBH has been increased in the last year. If this trend is continued we can obtained the GBH of 90 cm tree at end of next four years.

Finally it can be concluded that this teak plantation is healthy and good condition. Plantation is much more potential to get more growth increment particularly for diameter growth for next 4 years if the plantation is maintained and managed scientifically. Because Last year the current annual increment (GBH) of two sites is 5.2cm. This is significant growth improvement .Please refers the growth parameters described in results section of this report.